



HDL 28-A SYSTEM

RCF Sound Culture

AT RCF WE CARE ABOUT YOUR SOUND

Since 1949 RCF has been committed to the perfect reproduction and amplification of sound in the fields of professional audio for events, music, broadcast and public address. We bring typical Italian passion for perfection and good design in the world of professional audio. RCF researches and develops every product from scratch, to ensure the maximum quality and reliability to the final user. The complete range of products covers all the aspects of the audio chain and all the requirements of musicians, sound engineers, architects and system integrators.

RCF markets its products through sales offices in the United Kingdom, Germany, France, Spain, the United States, and a network of trusted professional distributors in the rest of the world.

RCF has always shared the knowledge, experience, and skills of its engineers in training activities, seminars, and demos for all audio professionals. At the same time, the internal support engineering team assists customers with the design of complex systems. The solid know-how, crafted from more 70 years of history, along with continuous technological innovation, makes RCF a fundamental reference for all audio professionals and enthusiasts.



/ PRO SOUND / DSP

The concept behind our unique speaker design are derived from the touring industry, bringing in a versatile format all the experience of RCF professional sound engineers. The vocals are natural, the sound is clear at longer distances, and the SPL power is stable at very high levels. Perfect products for live sound reinforcement and reliable in various sound applications.

The new generation DSP handles all the processing within the cabinet and allows control of soft clipping limiters, RMS limits, amplitude and phase equalization. From the encoder on the input panel it is easy to adjust gain, low pass and high pass crossovers, delay, phase and cardioid equalization. Using the integrated RDNet remote control you can monitor and adjust all settings.

New perspective on linearity



FIRPHASE

RCF speakers are designed using a proprietary and advanced FiR filtering technology, conceived to deliver transparent sound, absolute clarity and perfect stereo images to the listener.

The special FiRPHASE filters allow for coherent distribution of sound for all listeners without phase distortions, ensuring minimum latencies in the system.

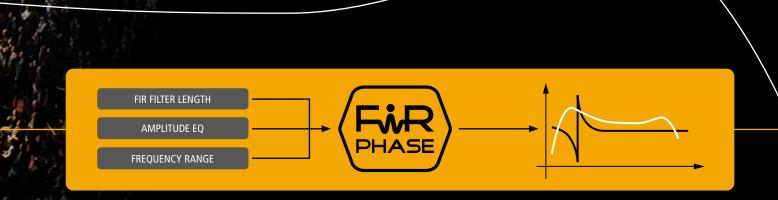
PHASE MATTERS

The design of the FIR filter for this specific purpose should start from an accurate measurement of the loudspeaker phase.

FIRPHASE algorithm use this measurement and adapt the loudspeaker's phase without touching the amplitude equalization.

The advanced technique used by FiRPHASE is a recursive method (least squares method) combined with a proprietary algorithm that calculates the best FIR filter coefficients according to amplitude and phase constrains.

The algorithm corrects phase and amplitude (if necessary) by identifying the weak points of both the transducers and cabinet of the loudspeaker. This technique allows a deep control of phase at mid-low frequency with relatively small filters, while also achieving a higher resolution than that one as theory suggests.



/ TRANSDUCER INNOVATORS

RCF designs all the transducers to deliver a definite and clear sound, where the loudspeaker is able to reproduce a sound as close to the original as possible, while combining the absence of distortion. RCF develops advanced transducer technology including the application of high-tech materials and built to withstand high power levels over a long period of time.

/ RENTAL PROOF HARDWARE

The cabinets are made with the highest quality materials. From wood, plastics and metal parts to the final texture, RCF offers the maximum reliability and strength for the intensive use on the road in every product. The integrated mechanics allow the system engineer to create any configuration easily and safely.



NETWORKED CONTROL AND MUCH MORE

RDNet is a robust management network and control platform for small, medium and large arena-sized sound systems, as well as complex and extended installations. Based on proprietary network protocol, RDNet provides intuitive control and monitoring of every connected device/object in the RCF audio system. Each device has DSP to address specific presets or modifications of parameters to single or to groups of objects. A network user can change level, delay, EQ (linear phase FiR as well) and other settings, including advanced subwoofer configurations. RDNet is not only designed for loudspeakers—you can control parameters and routing of multiple RCF devices, such as digital matrixes or amplifiers.



- Array and Zones Grouping
- Multiple-type EQ, Bass Shaper and FiRPHASE EQ
- Auto Scan and complete monitoring
- Shape Designer Array Calculator

- Subwoofer configuration tool
- Adjust hi-pass, EQ, gain, and delay on individual components
- Complete Real-Time Monitoring
- Automatic Cluster Size shaping and Air Compensation

/ DOWNLOAD THE SOFTWARE



RDNet software is available for free for registered users on RCF's website Download Section.

/ SHAPE DESIGNER

The straight-forward Shape Designer prediction software enables two-dimensional acoustic simulation of the array configuration and suggests simple and corrective subwoofer combinations. The system curvature angles and sound projection data are computed with maximum sound pressure levels for the given design. The software provides system curvature and weight, system rigging point, and cabinet angles.




MONITOR AND MANAGE

The RDNet Scan function sequentially scans all audio devices, recognizes, and assigns digital address labels, and adds devices as objects in the main window. Real-time monitoring features a multitude of parameters such as fan speed, temperature, the inclination of a single speaker, VU Meters, peak levels and more. The operator has complete control of time delay and equalization of every speaker, individually or grouped.



ADVANCED EQUALIZERS

RDNet takes direct control on the internal EQ and High-Pass filter on each cabinet. There are many EQ types to choose from: PEQ, Shelving (hi-low), Butterworth, Linkwitz-Riley, Elliptic and Bessel. EQ can be managed in two different modes for fast editing on touchscreens. Every Zone has three different fixed equalizers with gain control. Each Array Group has global control of the FiRPHASE Gain for parallel increment/decrement of the Zone FIRs.



SET-UP ASSISTANT

The system designer chooses the best way to configure the system: offline for the remote designer, or online for selecting Soundcheck or Concert modes, for safer system control during the show. The Bass Shaper fine-tunes the desired timbre on low frequencies. With three slides and a few steps, it's easy to correct low-end behavior, while maintaining tonal balance across the entire system.

GET THE MOST OF YOUR SYSTEM

All objects can be controlled in Groups for easy supervision. Multiple customizable Group proprieties: Zones, Air Compensation, Cluster Size, FiRPHASE Gain. When you assign Group Array objects in Zones: every Zone has its own color for quick reference of set parameters. An incremental control shapes the Air Absorption Compensation, which can be very useful in case of humidity or temperature changes (e.g. soundcheck on a sunny day, concert by night).

/ NETWORKED SPEAKER CONTROL

The System Engineer has complete control of time delay and equalization of every speaker, individually or grouped. Each device, with its built-in communication board and DSP, is an active part of the system, able to store presets, receive commands and continuously send status information. Comprehensive monitoring is standard in RDNet: VU metering, clip indicator, limiter intervention, device inclination, communication issues — down to the status of a single component or a transducer—and much more.

/ EASY SUBWOOFER CONFIGURATION

Guided subwoofer configurations help the engineer to set up subwoofer Cardioids, Arcs or EndFire configurations in one pass, while the Bass Shaper fine-tunes the desired timbre on low frequencies. With three slides and a few steps, it's easy to correct low-end behavior, while maintaining tonal balance across the entire system.



The RDNet management network has been introduced to the new HDL 28-A. Because the woofer is a 2 x 8" device, with 2.5" voice coil and a 2200W Class-D amplifier, it is capable of far more bottom end for a wide range of applications, both indoors and outdoors, with an emphasis on vocal intelligibility. The proprietary 4 PATH waveguide paired with a 3-inch titanium compression driver creates precise coverage of 100 x 15 degrees and constant directivity without sign of break up or attenuation from 750 Hz. The symmetrical design of the cabinet delivers identical left and right coverage, FiRPHASE zero-degree phase processing, and ultra-linear amplitude response produce excellent playback clarity up to 135 decibel SPL max. The RCF HDL 28-A features state-of-the-art RCF transducers with lightweight neodymium magnets on a composite material cabinet, providing remarkably low weight for easy handling and flying.





/ THE ACOUSTIC BEAUTY OF THE SYMMETRY

The symmetrical design of the cabinet produces identical left and right coverage. The component positioning and special DSP crossover filtering of the HDL 28-A take care of the constant directivity without spots of break up or attenuation. The specially-designed front baffle provides coplanar woofers, controlled LF dispersion and a central space to host the 4PATH waveguide. The heavy-duty front grille is powder coated with a special transparent-to-sound foam backing inside helps to further protect the transducers from dust. A rain cover is also available.

ADVANTAGES

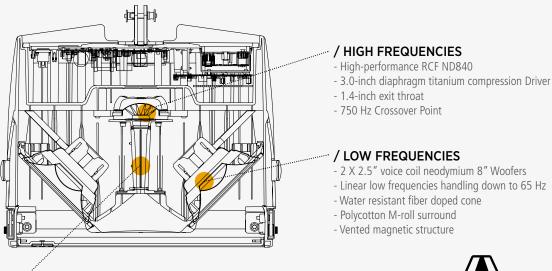
- High Power
- RDNet remote control and monitoring
- Low Weight
- Emphasis on vocal intelligibility
- Symmetrical acoustic design
- Easy to stack and fly
- 135 dB SPL Max
- 2200W peak 2-way Class-D switching amplifier
- 50 ÷ 20000 Hz Frequency Range
- 100° x 15° wide, constant directivity coverage angle
- 3.0" diaphragm titanium compression driver
- 2 x 8" high power neodymium Woofer
- 750 Hz Crossover Frequency
- FIRPHASE
- RDNet remote monitoring and control
- 294x569x491 mm 11.57x22.4x19.33 in (HxWxD)
- 21 kg 46.3 lbs



/ FIRST CLASS TRANSDUCERS

INSIDE VIEW

The RCF HDL 28-A features state-of-the-art RCF transducers with neodymium magnets. RCF's experienced engineering teams have specially developed and matched each component — starting from the power supply through the input board, to the amplifiers and transducers, right up to the complete HDL 28-A System.



The custom 4 PATH-designed waveguide allows precise coverage of 100 x 15 degrees, while also delivering an excellent, linear high-frequency response. The unique shape of the four ducts forming the guide creates an ideal isophasic load from 750 Hz to the highest audible frequencies.







p.n. 130.00.579 (90-240V) BLACK p.n. 130.00.605 (90-240V) WHITE



/ FLYING ATTITUDE

The advanced rigging concept derives directly from its big brothers: the RCF HDL 30-A and HDL 50-A. The integrated mechanics are both fast and reconfigurable, allowing the system engineer to create J-shapes and spiral arrays. The hardware is designed for easy and fast setup. The angle can be adjusted on the ground before the system is hung and slipped automatically into the correct position as the array is pulled up. Up to 20 HDL 28-A modules can be fastened on a single flybar.



ACTIVE FLYABLE SUBWOOFER MODULE

Theatrical and indoor requirements often need space in front of the stage, leaving no space for subwoofers. The **HDL 36-AS is the ideal flyable bass complement for the HDL 28-A array system**. It features one 4.0" voice coil, 15" Neodymium woofer to handle 135 dB SPL Max from 40 Hz to 140 Hz with maximum linearity and low distortion. The built-in 3200 Watt Class-D amplifier delivers excellent playback clarity and up to 135 decibels SPL max. With RDNet compatibility, the HDL 36-AS is part of the professional HDL System.



The hardware is designed for an easy and fast setup, completely compatibile with HDL 28-A rigging. The heavy-duty front grille is powder coated. A special transparent-to-sound foam backing inside helps to further protect the transducers from dust. A rain cover is also available.



/ POWERFUL CLASS D AMPLIFIER

RCF's Class-D power amplifier technology packs with high-efficiency into a lightweight solution. HDL amplifiers deliver a ultra-fast attack, realistic transient response, and impressive audio performance. The amplifier features a solid

machined aluminium structure which not only stabilizes the amplifier during transportation but also helps the fan-less heat dissipation. All the HDL amplifiers present SMPS power supply section to produce maximum output and minimum weight.



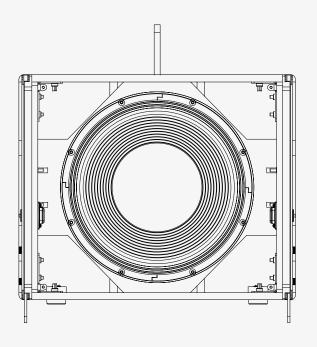




- 135 dB Max SPL
- 3200W Amplifier
- 40 ÷ 140 Hz frequency response
- 15" Neodymium Woofer, 4.0" voice coil
- RDNet Networked Management
- 458x569x592 mm 18x22.4x23.31 in (HxWxD)
- 37 kg 81.57 lbs



INSIDE VIEW



/ PRECISION TRANSDUCERS

Our latest developments have resulted in designing state-of-the-art neodymium magnetic circuits, radically new voice coil ventilation systems and ground breaking direct drive voice coil assemblies.

/ LEGENDARY WOOFERS

RCF subwoofers are the first choice of many sound engineers, due to the very high SPL levels at very low frequencies, smaller dimensions compared to the competitors, self-powered design, RDNet remote control, cardioid configuration options and impressive size/weight to SPL output ratio. Your audience will enjoy an engaging immersive experience.







SUB 9006-AS

ACTIVE HIGH POWER SUBWOOFER

The SUB 9006-AS has been designed to render effortless low frequency transients with a very fast response. As a self-powered system, the transducers, amplification and DSP control electronics of the SUB 9006-AS are designed to optimize performance and maximize power. The SUB 9006-AS's low tuned cabinet houses two RCF Precision new back-vented long-excursion high-power 18" inch cone drivers, providing a fast and controlled reproduction of the bass frequency range. It features a four-layer 4" inside/outside voice coil to minimize power compression and extend the life of this product.

/ HEAVY DUTY CABINET

The cabinet is in made of high-quality birch plywood with every layer glued with a special water resistant adhesive that makes the cabinet weatherproof. The heavy-duty front grille integrates a central reinforcement bar and is powder coated. The SUB 9006-AS is equipped with 8 aluminum handles (4 per side) with ergonomic rubber handgrip and can be equipped with transportation front cart.

/ TWO INDEPENDENT CHANNELS

Two separate Class-D amplifiers ensure top efficiency levels and maximum reliability for an extensive use of the subwoofer during tours. Each amplifier delivers 3600W to the 18" woofers and the regulated power supply guarantees full power from 100V to 260V.

CUSTOM HIGH POWER NEODYMIUM WOOFERS

The new custom designed 18" transducers join the ultimate power performance to an incredible light weight. RCF manufacture these components to deliver the cleanest, punchiest and undistorted low frequencies reproduction. In order to dissipate the heat generated by the powerful 4.0" voice coil, RCF engineers have developed a unique ventilation system that offers the best thermal dissipation and the lowest power compression.

/ LOCKING POINTS

The front of the cabinet integrates two locking points to insert and fix the wood protection cover that designed to protect the subwoofer during transportation. The accessory is made in strong Baltic birch plywood finished with a scratch resistant paint and can be left on even when using the TTS 56-A protection cover.





Delay Control

142 dB SPL Max

7200W

Baltic Birch tour grade cabinet

30 ÷ 400 Hz Frequency Range

558x1188x785 mm - 22.0x46.8x30.9 in (HxWxD)

2 x 18" Hyper Ventilation neodymium Subwoofer

RDNet remote monitoring and control

DSP Controlled Input Section with selectable presets

86 kg - 189.59 lbs

p.n. 130.00.494 (90-240 V)



SUB 9004-AS

ACTIVE HIGH POWER SUBWOOFER

The SUB 9004-AS is a single 18" high power active subwoofer. It employs a state-of-the-art transducer featuring a hypervented high power neodymium magnetic circuit with 4" voice coil. The extremely high-power amplifier is a new design that delivers extended low frequency performance. Ruggedlydesigned, is perfect for AV rental companies.

STACKING HDL 28-A

HDL 28-A can be vertically stacked on top of the SUB 9004-AS.

HDL 28-A

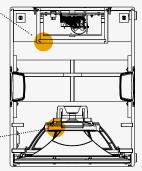


Sophisticated DSP is at the core of a fully-featured input section, providing user selectable cross-over functionality, polarity optimization, protection, dynamic limiting and discrete component optimization.

INSIDE VIEW

/ PLYWOOD CABINET

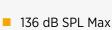
The cabinet is made of highquality birch plywood. Every layer is glued with a special water resistant adhesive that makes the cabinet weatherproof. The subs are stackable and light-weight, for easy set-up and tear down. A pole receptacle on top and side allows the woofer to be deployed in various configurations.



/ HYPERVENTED HIGH-POWER **NEODYMIUM WOOFER**

The new custom-designed 18" transducer combines power and performance with an incredibly light weight enclosure. In order to dissipate the heat generated by the powerful 4.0" voice coil, RCF engineers have developed a unique ventilation system that offers the best thermal dissipation and the lowest power compression.







- 2800W power rating
- 30 ÷ 400 Hz Frequency Range

RDNET ON BOARD

- 1 x 18" Hyper Ventilation Neodymium Subwoofer
- DSP Controlled Input Section with selectable presets
- RDNet remote monitoring and control
- Delay Control
- Baltic Birch Cabinet
- 700x558x700 mm 27.56x21.97x27.56 in (HxWxD)
- 57 kg 125.6 lbs

p.n. 130.00.546 (90-240 V)



CONTROL 8

8 OUTPUT Ethernet/USB MASTER UNIT

The RDNet Control 8 is a real-time monitor and control system able to manage up to 256 devices linked 32 per bus on 8 buses. All data is collected from the slaves are delivered to the sound engineer by USB in a local installation or by Ethernet from remote locations. The interface can be directly connected to the DSP on board of HDL products through the exclusive RDNet protocol to address single cabinets or groups, specific presets or modification parameters in real-time. RDNet software supports up to 20 CONTROL 8, all simultaneously linked to a computer via Ethernet, to get up to 160 RDNet ports (up to 5120 devices).



/ COMMUNICATION FLEXIBILITY

The link between the PC and the RDNet Control 8 unit can be made through USB port or Ethernet port.



/ TOPOLOGY FLEXIBILITY

The RDNet Control 8 unit can manage up to 8 subnets. Up to 32 audio devices can be connected to each subnet (8 subnets \times 32 = total 256 audio devices).

CONTROL 2

2 OUTPUT USB MASTER UNIT

The RDNet Control 2 is a hardware interface that connects RCF RDNet compatible devices to a Personal Computer (PC) via a USB connection. The RDNet system was developed to create a data network for monitoring and command of more systems. The RDNet Control 2 unit can manage up to 2 subnets. Up to 32 devices can be connected to each subnet (2 subnets x 32 = total 64 devices). By addressing the various devices is handled automatically by RDNet Control 2 interface, each device is assigned a unique address during the power on procedure of network.

For the RDNET network operating, it is necessary to install the appropriate Software on PC, on Microsoft Windows® environment. From PC it is possible to check the operating of each single device connected to the network and edit its parameters output level, mute, equalization, delay, etc. The network and devices configuration can be saved as file in the PC and later reloaded. RDNET is a "real-time" system: Information relating to the functioning of the devices is acquired in real-time, a feature that allows a global view of connected devices.





- RDNet control and monitoring in a single device by Ethernet or USB
- Up to 8 subnet of up to 32 slaves devices
- Automatic network configuration and registration
- Slave devices status and functions real time control
- Monitoring and display of faults and warnings
- User configurations storage and recall





p.n. 171.70.163 (USB POWERED)

- RDNet control and monitoring in a single device by USB communication
- Up to 2 subnet of up to 32 slaves devices
- Automatic network configuration and registration
- Slave devices status and functions real time control
- Monitoring and display of faults and warnings sent from slave devices
- User configurations storage and recall



CR 16-ND

CONTROL RACK

The CR 16-ND is a 10 Unit flight case designed to control RCF Professional speaker systems. The CR 16-ND includes one Control 8 that manages the RDNet connection up to 256 devices, one DX 1616 matrix processor that takes care of audio signals routing and processing and one CP 16 control panel to bring audio and control signals to 4 x LK 25 multipin outputs. Each LK 25 has four audio channels, two RDNet channels and two spare sends. Each signal is doubled to XLR redundant outputs.

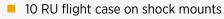


/ DIGITAL I/O

The DX 1616 matrix audio processor features Ethernet control, Dante redundant inputs, eight AES/EBU inputs and outputs. The signals are managed from a 40 bit floating point, high resolution DSP.



Dual Switch Not Included. Ask RCF and adapt the System to your networking protocol.



- DX 1616 matrix audio processor
- Control 8 master unit
- CP16 control panel
- 16 analog audio inputs, 16 analog audio outputs
- 8 AES/EBU inputs 8 AES/EBU outputs
- Dante input
- 4 x LK 25 multicore audio/RDNet outputs

PR 63

POWER RACK

The Power Rack PR 63 features the PD 63 A-419 power distribution with a 63 A Cekon power input with 5m fixed cable. The three-phase power is distributed in a 32 A Cekon output, 4 x LKS19 output, 6 x Powercon output, 1 Powercon auxiliary output to power the CR 16-ND Control Rack. All outputs are equipped with individual RCBOs (Residual Current-operated Circuit-Breaker with Overcurrent protection) for maximum reliability. In case of damage, only the faulty output is missed while the rest of the system continues to function.



/ 63-AMPERE RACK

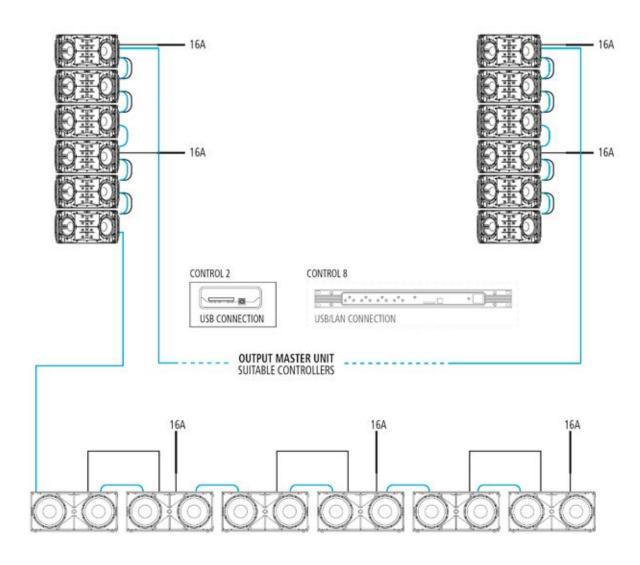
From a single 63-Ampere Cekon connector the power rack delivers power distribution to large PA systems, including up to 12+12 left-right line array systems, a large subwoofer system and a complete stage monitoring. 32-Ampere power output for chain motors and 16-Ampere Powercon output to supply CR 16-ND are included.



- 63 Ampere Cekon power input with 5 m cable
- 32 Cekon outputs
- 4 x LKS 19 outputs
- 6 x Powercon outputs + 1 Powercon auxiliary output
- 24 x individual power line RCBOs
- 32 Ampere and Auxiliary individual front RCBOs
- Tour Grade flight case construction

S SYSTEM



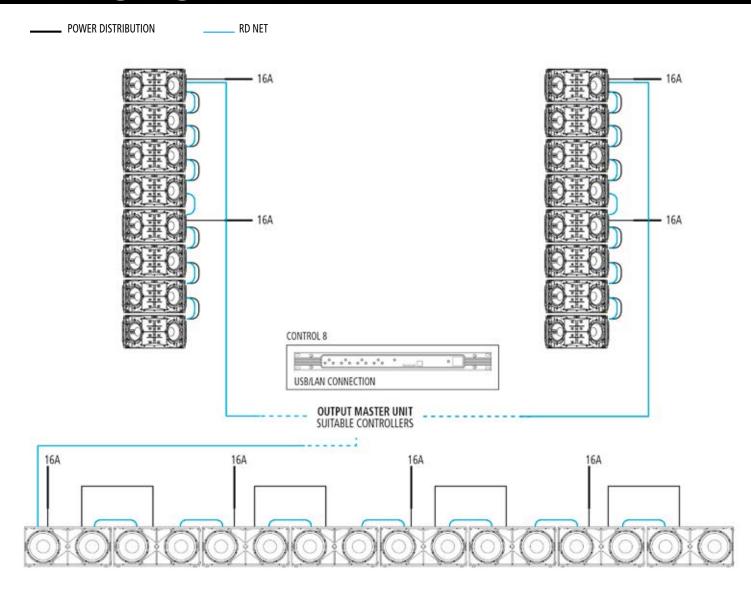


EQUIPMENT - 6 + 6 / 6 SUB

SYSTEM		
130.00.579	HDL 28-A	12
130.00.494	SUB 9006-AS	6
SUSPENSI	ON	
133.60.411	FL-B HDL 28	2
TRANSPO	RTATION	
	RTATION KRT-WH 4X HDL 28	3
133.60.412		3
133.60.412 133.60.361	KRT-WH 4X HDL 28	_

RAIN PROT	ECTIONS	
133.60.362 F	RP 1X SUB 9006	6
133.60.388 F	RP 1X HDL 30	12
SYSTEM CO	NTROL - CABLING	
171.70.163 F	RDNET CONTROL 2	1
123.99.016	CBL ETHERCON 0.7M	10
123.99.035	CBL ETHERCON 3M	5
123.99.029 F	POWERCON LINK 5 M	3
123.99.031 F	POWERCON LINK 0.6 M	10

M SYSTEM

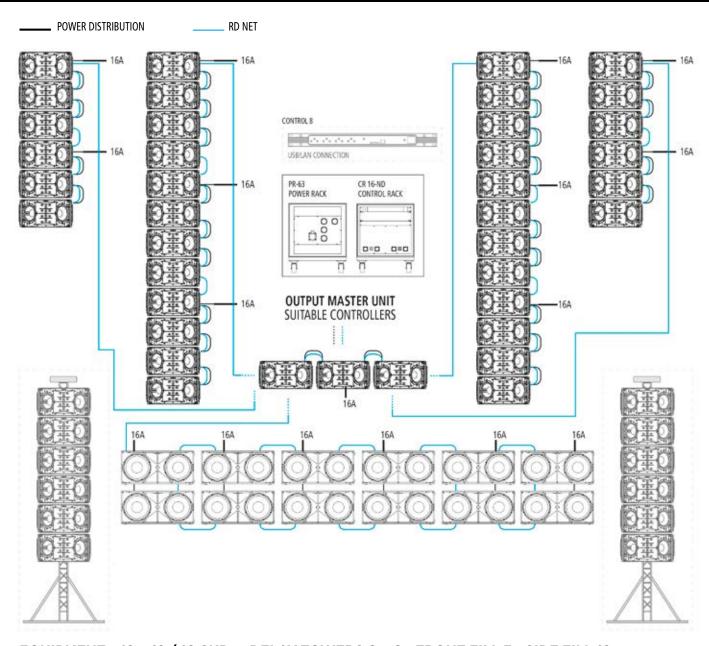


EQUIPMENT - 8 + 8 / 8 SUB

SYSTEM		
130.00.579	HDL 28-A	16
130.00.494	SUB 9006-AS	8
SUSPENSI	ON	
133.60.411	FL-B HDL 28	2
TRANSPO	RTATION	
133.60.412	KRT-WH 4X HDL 28	4
133.60.361	KRT-WH SUB 9006	8
133.60.422	CVR 4X HDL 28	4
133.60.363	CVR SUB 9006	8

RAIN PROTECTIONS	
133.60.362 RP 1X SUB 9006	8
133.60.388 RP 1X HDL 30	16
SYSTEM CONTROL - CABLING	
171.70.154 RDNET CONTROL 8	1
123.99.016 CBL ETHERCON 0.7M	14
123.99.035 CBL ETHERCON 3M	7
123.99.029 POWERCON LINK 5 M	4
123.99.031 POWERCON LINK 0.6 M	12

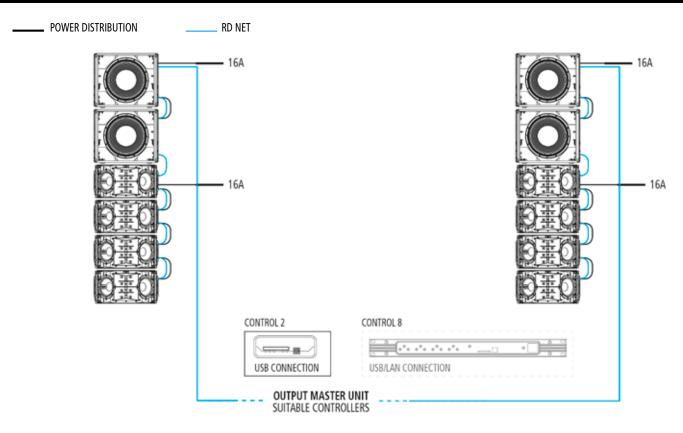
L SYSTEM



EQUIPMENT 12 + 12 / 10 SUB - DELAY TOWERS 6 + 6 - FRONT FILL 3 - SIDE FILL 12

SYSTEM		RAIN PROTECTIONS		POWER DISTRIBUTION - CABLING	
130.00.579 HDL 28-A	39	133.60.362 RP 1X SUB 9006	12	121.00.006 PR 63	1
130.00.494 SUB 9006-AS	12	133.60.388 RP 1X HDL 30	39	123.99.029 POWERCON LINK 5 M	2
SUSPENSION				123.99.031 POWERCON LINK 0.6 M	28
				123.99.021 CBL LKS 19 ARRAY FANOUT	2
133.60.411 FL-B HDL 28	4	CYCTEM CONTROL CARLING			
		SYSTEM CONTROL - CABLING		123.99.025 CBL LKS 19 SUB FANOUT	2
TRANSPORTATION		121.00.004 CR 16-ND	1	133.60.146 CBL LKS 19 POWER 20M	4
133.60.412 KRT-WH 4X HDL 28	10	123.99.016 CBL ETHERCON 0.7M	35		
133.60.361 KRT-WH SUB 9006	12	123.99.035 CBL ETHERCON 3M	11		
133.60.422 CVR 4X HDL 28	10	123.99.022 CBL LK 25 MULTIPIN 20M	4		
133.60.363 CVR SUB 9006	12	123.99.019 CBL ETHERCON TO XLR F 0.2M	4		

FLOWN SYSTEM



EQUIPMENT 4+2SUB/4+2SUB

SYSTEM		
130.00.579	HDL 28-A 100-240V	8
130.00.583	HDL 36-AS 100-240 V	4
SUSPENSI	ON	
133.60.411	FL-B HDL 28	2
TRANSPO	RTATION	
	RTATION KRT-WH 4X HDL 28	2
133.60.412		2 2
133.60.412 133.60.431	KRT-WH 4X HDL 28	_

RAIN PROTECTIONS	
133.60.388 RP 1X HDL 30	8
SYSTEM CONTROL - CABLING	
171.70.163 RDNET CONTROL 2	1
123.99.016 CBL ETHERCON 0.7M	10
123.99.031 POWERCON LINK 0.6 M	8
123.99.020 CBL ETHERCON TO XLR M 0.2M	2

ACCESSORIES

RIGGING

p.n. 13360411 FL-B HDL 28

Flybar for HDL 28-A or HDL 36-AS + 1x Pickup Tab with Shackle + Stacking Bar + Mounting Bracket for inclinometer. Pins included.

p.n. 13360432 FL-B HDL 28 W

Flybar (white) for HDL 28-A W or HDL 36-AS + 1x Pickup Tab with Shackle + Stacking Bar + Mounting Bracket for inclinometer. Pins included.

STACKING

p.n. 13360109 AC PRO-FS Professional loudspeaker floor stand

p.n. 13360111 AC PRO-LF

Professional adapter sleeve for loudspeaker floor stand

p.n. 13360110 AC PRO-PM

Adjustable pole accessory for satellite loudspeaker on a subwoofer

p.n. 13360067 **PM-KIT M20** Adjustable pole for subwoofer

p.n. 13360068 AC PMA TT Adjustable speaker pole M20

p.n. 13360034 AC PMA

Adjustable speaker pole p.n. 13360035 AC S260

Steel floor speaker stand (max load 60 kg)

p.n. 13360031 AC EB 4X kit including 4 pcs M10 eye bolts

QUICK LOCKS PINS (4X)

p.n. 13360219 QL-PIN D9.6 L21.3 4X

	DDODLIGT		DOCUTION	TVDOLOGV
	PRODUCT		POSITION	TYPOLOGY
HDL 28-A		13000579	FRONT	LINK
HDL 28-A		13000579	FRONT	LOCK
HDL 28-A W		13000605	FRONT	LINK
HDL 28-A W		13000605	FRONT	LOCK
KRT-WH 4X HDL 28		13360412	FRONT	LINK

p.n. 13360220 QL-PIN D9.6 L26.9 4X

	PRODUCT		POSITION	TYPOLOGY
HDL 28-A		13000579	REAR	LINK
HDL 28-A W		13000605	REAR	LINK

p.n. 13360222 QL-PIN D9.6 L31 4X

	PRODUCT		POSITION	TYPOLOGY
FL-B HDL 28		13360411	FRONT	LOCK
FL-B HDL 28		13360411	REAR	LINK

TRANSPORTATION

p.n. 13360431 KRT-WH 3X HDL 36

HDL 36-AS cart to store and transport up to 3 modules

p.n. 13360412 KRT-WH 4X HDL 28 Kart with wheels for 4 HDL 28-A

p.n. 13360361 KRT-WH SUB 9006

Kart for 1 SUB 9006-AS

p.n. 13360385 KRT-WH SUB 9004

Kart for 1 SUB 9004-AS

p.n. 13360238 WH PRO 4X

Kit 4 swivel castor 100mm wheels with roller bearing

COVERS

p.n. 13360434 CVR 3X HDL 36

Cover for 3 pieces of HDL 36-AS on cart

p.n. 13360422 CVR 4X HDL 28

Cover for 4 pieces of HDL 28-A on cart

p.n. 13360363 CVR SUB 9006

Cover for 1 SUB 9006-AS

p.n. 13360397 CVR SUB 9004

Cover for 1 SUB 9004-AS

RAIN PROTECTIONS

p.n. 13360362 RP 1X SUB 9006

Rain cover to protect SUB 9006-AS input board

p.n. 13360388 RP 1X HDL 30

Set of 2x rain covers to protect HDL 30-A and HDL 28-A input boards

CONTROL AND AUDIO CABLES

p.n. 12399021 CBL LKS 19 ARRAY FANOUT

25 pin to 8X XLR, cable 1.0 meters, fanout 1.0 meters

p.n. 12399022 CBL LK 25 MULTIPIN 20M

25 pin male female cable 20 meters

p.n. 12399023 CBL LK 25 MULTIPIN 10M

25 pin male female cable 10 meters

p.n. 12399016 CBL ETHERCON 0.7M

Ethercon cable 0.7 meters. Compatible with RDNET

p.n. 12399017 **CBL ETHERCON 1.5M** Ethercon cable 1.5 meters. Compatible with RDNET

p.n. 12399035 CBL ETHERCON 3M

Ethercon cable 3 meters. Compatible with RDNET

p.n. 12399018 CBL ETHERCON 5M

Ethercon cable 5 meters. Compatible with RDNET

p.n. 12399019 CBL ETHERCON TO XLR F 0.2M

Adapter cable Ethercon to XLR female 0.2 meters

p.n. 12399020 CBL ETHERCON TO XLR M 0.2M

Adapter cable Ethercon to XLR male 0.2 meters

POWER DISTRIBUTION

p.n. 12399024 CBL LKS 19 ARRAY FANOUT

Array fan out cable 0.5 - 1.3 - 2.1 - 2.9 - 3.7 - 4.5 M

p.n. 12399025 CBL LKS 19 SUB FANOUT

Sub fan out cable 2X 2.5 - 2X 5.0 - 2X 10.0 M

p.n. 12399026 CBL LKS 19 BREAKOUT

Breakout box with LKS 19 Input/Output to 6x powercon

p.n. 13360146 CBL LKS 19 POWER 20M

LKS 19 power cable 20 meters

p.n. 12399027 CBL LKS 19 POWER 10M

LKS 19 power cable 10 meters

p.n. 12399028 CBL POWERCON LINK 10M

Powercon link cable 10 meters

p.n. 12399029 CBL POWERCON LINK 5M

Powercon link cable 5 meters

p.n. 12399030 CBL POWERCON LINK 1.5M

Powercon link cable 1.5 meters

p.n. 12399031 CBL POWERCON LINK 0.7M

Powercon link cable 0.7 meters

p.n. 13360145 **CBL POWER BOX 6X**

Breakout box with LKS 19 Input/Output to 6x powercon



HEADQUARTERS:

RCF S.p.A. Italy tel. +39 0522 274 411 e-mail: info@rcf.it

RCF UK Int. +44 (0) 1702 800846 e-mail: info@rcfaudio.co.uk

> RCF France tel. +33 6 24 15 81 76 e-mail: france@rcf.it

RCF Germany tel. +49 2203 925370 e-mail: germany@rcf.it

RCF Spain tel. +34 91 817 42 66 e-mail: info@rcfaudio.es

RCF Benelux tel. +49 (0) 2203 9253724 e-mail: benelux@rcf.it

RCF USA Inc. tel. +1 732-9026100 e-mail: info@rcf-usa.com